Drenching low birth weight piglets: friend or foe?

Kevin Van Tichelen¹, Sara Prims¹, Miriam Ayuso¹, Steven Van Cruchten¹, Joris Michiels², Chris Van Ginneken¹

¹Applied Veterinary Morphology, Faculty of Biomedical, Pharmaceutical and Veterinary Sciences, Antwerp University, Belgium ²Laboratory for Animal Production and Animal Product Quality, Faculty of Bioscience Engineering, Ghent University, Belgium

Corresponding author: kevin.vantichelen@uantwerpen.be

Introduction

Farmers face difficulties in redeeming their investment in larger litters since this comes with a higher litter heterogeneity and mortality due to the **higher prevalence of pigs with a low birth weight (BW) (Fig. 1)**. The major problem these small pigs face is ingesting adequate amounts of colostrum and milk. One of the strategies farmers practice, is **drenching** with an enriched formulated milk replacer (**Fig. 2**). However, this implies chasing, picking up, fixating and drenching the animals while they are often agitated or scared.





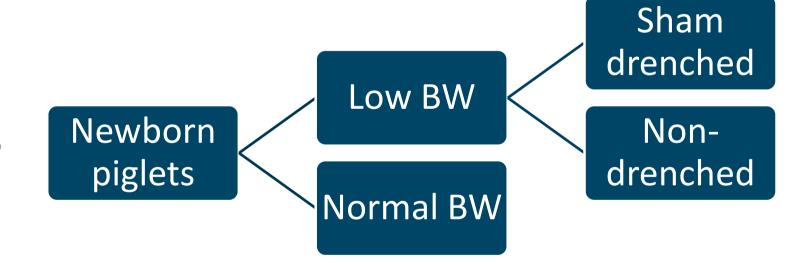
Fig. 1. Heterogeneity in BW: piglet with a normal BW Fig. 2. Drenching a low birth weight piglet. (back) and piglet with a low BW (front).

Objectives

If drenching low birth weight (LBW) piglets provokes **additional stress**, it might counteract any potentially positive effect of the supplemented substance and be **detrimental for the piglets' survival** in general. In this study the **effect of drenching** (sham) for 7 days after birth vs. non-drenching on **body weight**, **skin lesion** (**SL**) **score** and **survival** of LBW piglets was examined on days 1 (birth), 3, 9, 24 (weaning) and 38 (post-weaning).

Methods

1. Classification & Allocation



- Piglets from Topigs20 (n = 58) or Norwegian landrace (n = 9) sows were weighed immediately after birth and classified as LBW = mean BW_{litter} -2.5*SD < BW < mean BW_{litter} -1*SD
- LBW piglets were randomly allocated to 2 treatment groups: sham drenched (n = 37) or non-drenched (n = 39)

2. Treatment

- Piglets were sham drenched during first 7 days (20 sec with an empty 2.5 mL syringe)
- Non-drenched piglets were not handled

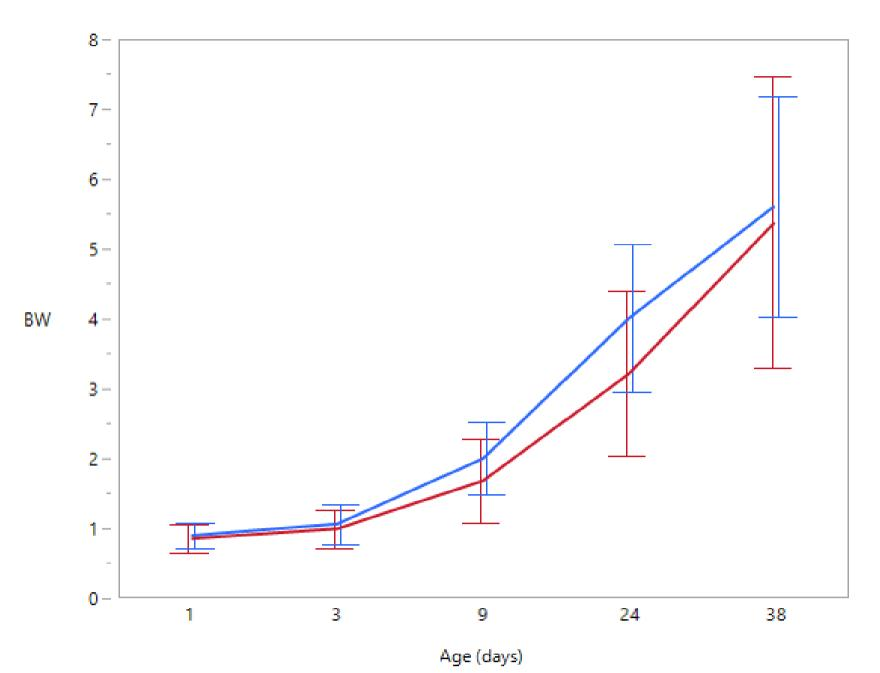
3. Parameters

Mortality

- BWSL score (0-3) -
- 0: no lesions
- 1: <5 superficial lesions
- 2: 5-10 superficial lesions or <5 deep lesions
- 3: >10 superficial lesions or >5 deep lesions



Results



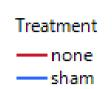
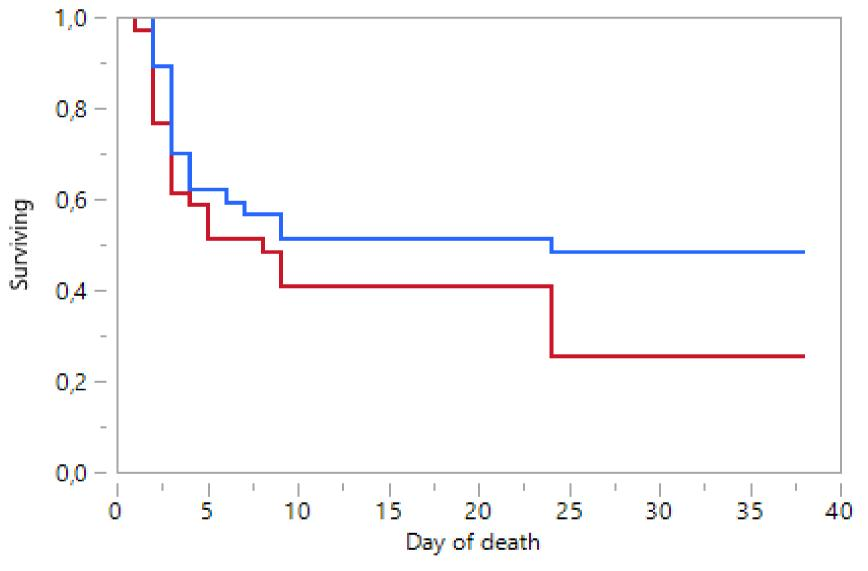


Fig. 3. Body weight of piglets that received no treatment (n=39) or were sham drenched (n=37) at different time points (day 1, day 3, day 9, day 24 and day 38). All values are mean \pm SD. There was no significant difference in BW between LBW piglets that were sham drenched and LBW piglets that were not drenched (linear mixed models, p=0.2028).

Age (days)	Estimate			Ranking of highest SL score		
	Not drenched	Sham drenched	All	Not Drenched	Sham drenched	All
1	0.110	-0.125	0.011	4	3	4
3	0.627	1.543	1.070	5	5	5
9	-0.255	0.231	-0.053	1	4	3
24	-0.255	-0.781	-0.495	2	2	2
38	-0.227	-0,868	-0.533	3	1	1

Table 1. Probability estimates of SL being more severe at different time points: day 1 (n = 76), day 3 (n = 50), day 9 (n = 40), day 24 (n = 35) and day 38 (n = 28). The more positive an estimate is, the higher the probability of a SL score of 0 is. The more negative an estimate is, the higher the probability of a SL score of 3 is. Both LBW piglets that were sham drenched and not drenched had the highest risk of SL after weaning (Ordinal logistic regression, p = 0.0005). There was no difference in probability to have more SL when comparing sham drenched piglets (n = 37) to untreated piglets (n = 39) (p = 0.2469).



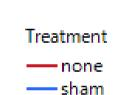


Fig. 4. Mortality of piglets that were sham drenched (n = 37) or received no treatment (n = 39) over time. There was no significant difference between the 2 treatment groups (Cox's proportional hazard model, Kaplan-Meier survival plot, p = 0.0721).

Conclusion

The act of drenching did not affect the BW during the drenching period, the suckling period and after weaning. The risk of SL was not increased either by drenching the animals. Although there was no significant difference in mortality between the treatment groups, drenching showed a potential decrease in mortality when compared to the pigs that were not handled. Thus, **drenching did not impose a significant stress** to the piglets and can be applied safely.

Acknowledgements

The authors would like to thank G. Vrolix, L. Buyssens and D. Vogel for their technical assistance. They would also like to express their gratitude to C. Vanden Hole and F. Mielke for their statistical support.